

Artist statement | Step-by-step | General tips | Lots of examples

757-681-3655 | sam@samhundley.com | 1701 E. Ocean View Ave. Norfolk, VA 23503 site samhundley.com | instagram @hundleysam

Children's books Gifts of the Magpie (2021) | Tag and the Magic Squeaker (2022)

I am a retired newspaper designer, author of picture books for children, and self-described American scrap artist. I create folk art out of found objects.


I collect discards that look interesting to me, without any preconceived notions. Once an object suggests an idea to me, it tends to be fully formed in my mind. The resulting piece is usually composed of very few elements, which I assemble with Goop adhesive, screws, nails, wire, nuts, and bolts. I do not weld, which forces me to work smaller and lighter.

After a lifetime of

illustrating and soaking up

American culture, pareidolia (a healthy form of
hallucination - see next page) has become second nature
and part of my routine. It is important that the objects
retain as much of their integrity as possible, independent
of the finished assemblage. Ideally, a viewer will see
the composite and the separate objects simultaneously,
which will ignite a spark of recognition, much like what
I felt at the beginning of the process. That spark often
surprises me, which compels me to keep at it.

Jam Amodey.



"BUZZ" - 2019

Scrap Art Primer Sam Hundley

Pareidolia

noun par·ei·do·lia per-ī-dō-lē-ə

The tendency to perceive a specific, often meaningful image in a random or ambiguous visual pattern, or the human ability to see shapes or make pictures out of randomness. Think of the Rorschach inkblot test.

- Pamela Ferdinand, Merriam-Webster



In our DNA

"If you look at any walls spotted with various stains or with a mixture of different kinds of stones, if you are about to invent some scene you will be able to see in it a resemblance to various different landscapes adorned with mountains, rivers, rocks, trees, plains, wide valleys, and various groups of hills. You will also be able to see divers combats and figures in quick movement, and strange expressions of faces, and outlandish costumes, and an infinite number of things which you can then reduce into separate and well conceived forms."

– Leonardo DaVinci

"I do not search — I find."

- Pablo Picasso ("Bull's Head," 1942)



Scrap Art Primer Sam Hundley

Step-by-step

The beauty
Find objects that interest you and start a collection. I am drawn to old things with type on them, beautiful surfaces – crackled paint, rust, dents and signs of wear; bright colors and unusual

2 Catalyst
One object usually acts as
a trigger and starts the ball rolling.
In this case, the 1959 license plate
face. It's definitely someone, but
who? It hung in my studio for
years without answers, until I
started looking at things of
similar size:

shapes and sizes. Wood,

metal, plastic, whatever.

Scale
I had no idea
what to do with that
face – until I saw the red rake.
Things that are close in size work
well together. My subconscious saw something
beginning to take shape, so that led immediately
to the next step:

"Nancy," 2021 – scrap art assemblage made of license plate, ceiling tin, metal sign fragment, plastic rake and other found objects.

I placed the rake under the license plate.


Making scrap art means constantly moving things around. If you can't see it, it won't

happen. So make it easy to see – pour the stuff out on the floor.

Start putting things physically next to each other, on top of each other, swap it out. Let your mind wander, which will eventually lead to:

Each of these
beautiful objects that
you've collected has a
story to tell. As you
start putting different
things together, context
changes, ideas form and
your imagination takes
it in a new direction. This
is when the magic happens

and your personality comes to the fore, sometimes without you being aware of it. Trust your instincts. The discovery comes when you realize, "It's Nancy!" (This is the big payoff and why I keep doing this. The surprise is revelatory and addictive.) Now, finish it – use your *conscious* mind to fill in the visual blanks – find the hair, pink bow, body, etc.




By its very nature, scrap art is good for the environment – repurposing litter into art is a wonderful beautification side effect.

Above, "The Water's Fine!" (2023) was created in response to the toxic disaster in East Palestine, Ohio. It's made of driftwood, paintbrush, copper flashing and Reactor Plant sign.

Right, "Tad-da!" (2019) is made of a leather shoe upper found in a creek in Suffolk by a volunteer during a litter cleanup effort there. He came up to me and said, "Can you use this in your art?"

Next page, "Beachcomber" (2019) is made of driftwood and plastic toys collected and donated by a generous Hampton resident who picks up litter on the beach around Ft. Monroe.








KLAUS SCHWAB



KEITH RICHARD



DIANE ARBUS





THELONIOUS MONK

Likenesses


■ If a real person begins to emerge – a celebrity, family member, old flame – follow through and make it look as much like that person as possible.











Do more

Eventually, you will create enough different animals, people and things to make your own alphabet book.

Scrap Art Primer Sam Hundley





Scrap doodles









I was a newspaper artist, and what had always been a creative job suddenly became a production treadmill. I was going nuts. So, I set up a drafting table in a tiny, unused room and emptied out a box of small dug relics donated by friends. Every day, I'd rush in, assemble a goofy character or scene, photograph it, return everything to the pile and race back to The Sausage Factory. Having those precious 15 minutes a day for creativity and *play* made everything else tolerable.

"You need to let the little things that would ordinarily bore you suddenly thrill you."-Andy Warhol



